

# PROPERTY INSIGHTS

Hong Kong | Quarter 4, 2016

Hong Kong Property Market Insight Q4 2016

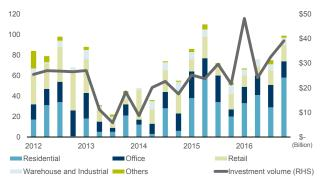
# Market Overview

### **Market Highlights**

- In Q4, there were 99 transactions with consideration price over HK\$100 million each, with total investment volume exceeding HK\$39 billion.
  For all of 2016, Hong Kong recorded HK\$144.1 billion worth of investment, breaking the previous high.
- Significant deals in 2016 included: office Mass Mutual Tower (now China Evergrande Centre) for HK\$12.5 billion; residential - 15 Gough Hill Road for HK\$2.1 billion; and warehousing - NWS Kwai Chung Logistics Centre for HK\$3.75 billion.
- With RMB devaluating 6.83% against USD in 2016, PRC investors remained to be the main driver in the Hong Kong investment market with all above-mentioned properties being acquired by PRC capital.
- Office properties were the most popular type of investment in 2016 with just under half of the capital invested in this sector. Luxury residential properties also attracted almost one third of total investment.
- Outstanding performance of office and residential sectors was supported by strong fundamental of limited supply and strong underlining demand.

Figure 1





Source: DTZ/Cushman & Wakefield research

# Trends & Updates

### **Economic Overview**

Hong Kong's economy continued to pick up, posting GDP growth of 1.9% y-o-y in Q3. CPI increased 1.2% y-o-y, while the unemployment rate fell for the first time since 2015 to 3.3%.

### Office Market

In In 2016, investors showed strong interest in acquiring Hong Kong office properties, especially en-bloc office buildings. Demand was robust despite prime office yields dropping to 2.65% at the end of the year. Swire Property set a new Kowloon record in Q4, when it sold a Kowloon Bay project under construction for HK\$6.528 billion. The strata-title office market continued to be bullish in 2016, with Wan Chai/Causeway Bay posting the highest capital value growth among submarkets at 18.8%.

## Residential Market

The luxury market made a comeback in Q4 with 58 investments of more than HK\$100 million each, accounting for almost half of investment volume of the quarter. Against the backdrop of the government's new 15% stamp duty, which aims to suppress residential investment activities, this is considered particularly high and reaffirmed the market's confidence in the housing sector.

PRC investors won six government land tenders in 2016. Notably, HNA Group outbid 20 competitors to secure Kai Tak Area 1L Site 3 at approximately HK\$13,500 per sf, a staggering 88% over the appraised value.

# **Retail Market**

In Q4, Link REIT sold another five retail properties in decentralized residential areas, raising HK\$3.64 billion and attracting offers 29% above the appraised value on average. The disposal marked Link REIT's third batch sale this year, containing 14 shopping malls

Table 1

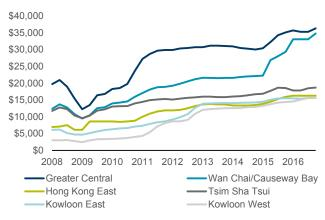
### **Economic indicators**

	Q2 16	Q3 16	12 Month Outlook
GDP Growth	1.7%	1.9%	
CPI Growth	2.4%	1.2%	_
Unemployment rate	3.4%	3.3%	

Source: Census and Statistics Department

Figure 2

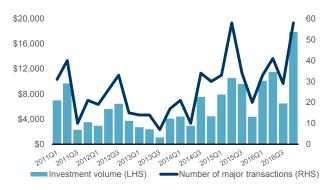
### **Grade A Office Capital Value (HK\$/sf)**



Source: DTZ/Cushman & Wakefield research

Figure 3

# Residential Investment Volume (HK\$ million) and Number of Transactions above HK\$100 million



Source: DTZ/Cushman & Wakefield research

in total and again attracting PRC investors. It is believed that Sunlink Group Company Limited paid 68% over the appraised value for Sun Tin Wai Commercial Centre, which was among the most recent properties let go.

# Outlook

Despite political uncertainties in Europe and the US, investors' confidence in the Hong Kong property market is expected to continue in 2017. Mega deals, especially in the office sector, are expected and may fetch record price levels. A portion of The Centre currently owned by Cheung Kong Group, for instance, may be the next sizeable deal to watch. Further depreciation of the yuan against the US dollar will also be a key factor influencing PRC investors' moves in Hong Kong, although their enthusiasm is expected to be further challenged by China's recent tightening on capital controls.

In terms of development sites, Murray Road Car Park is scheduled to be sold by government tender in Q1 2017. This is the first time in over two decades for Hong Kong government to sell a Grade A office development site in Central and is likely to attract fierce competition and achieve a record-breaking price. This will also contribute to the hikes of office prices in 2017.

Table 2

### **Significant Investment Transactions, Q4 2016**

PROPERTY	PURCHASER	VENDOR	SECTOR	PRICE (HK\$M)
Wang Chiu Road & Lam Lee Street, Kowloon Bay	TBA	Swire	En-bloc Office	6,528
Portion A-D on 1/F, Flat A1-A9, A10-A14, Flat B2-11 On 1/F Flat A1-11, B1-6, B10-11 Matauwei Apartments, Nos. 57, 57A-57H, 57J-57K, 65-69 Ma Tau Wai Road & Nos. 2-18, 18A & 20 Bailey Street	Henderson	ТВА	Luxury Residential	1,739
Cheung Hong Commercial Centre	TBA	Link REIT	Retail	1,150
16A & 16B Mount Nicholson, No. 8 Mount Nicholson Road	TBA	Wheelock & Nan Fung	Luxury Residential	912
30/F, United Centre	Wang On Properties	Thing On	Strata-title Office	512

This research report has been prepared by DTZ/ Cushman & Wakefield specially for distribution to Citibank customers

### **GENERAL DISCLOSURE**

### Disclaimer - DTZ/ Cushman & Wakefield

This report should not be relied upon as a basis for entering into transactions without seeking specific, qualified, professional advice. Whilst facts have been rigorously checked, DTZ/ Cushman & Wakefield can take no responsibility for any damage or loss suffered as a result of any inadvertent inaccuracy within this report. Information contained herein should not, in whole or part, be published, reproduced or referred to without prior approval. Any such reproduction should be credited to DTZ/ Cushman & Wakefield.

© DTZ/ Cushman & Wakefield January 2017

### Disclaimer - Citibank

The market data and information herein contained ("Information") is the product or service of a third party not affiliated to Citibank NA, Citigroup Inc or Its Affiliates. None of the Information represent the opinion of, counsel from, recommendation or endorsement by Citibank NA, Citigroup Inc or Its Affiliates, Officers, Employees or Agents.

You may not use the Information for any unlawful purpose or any purpose not expressly permitted hereby. Reproduction of the Information in any form is prohibited.

This report is provided for general information and educational purposes only.

### NO WARRANTY

The Information is provided "as is", without warranty of any kind, it has not been independently verified by Citibank NA, Citigroup Inc or Its Affiliates, Officers, Employees or Agents and use of the Information is at your sole risk. Citibank NA, Citigroup Inc or Its Affiliates, Officers, Employees or Agents shall not be liable and expressly disclaim liability for any error or omission in the content of the Information, or for any actions taken by you or any third party, in reliance thereon. The Information is not guaranteed to be error-free, or to be relied upon for investment purposes, and Citibank NA, Citigroup Inc or Its Affiliates, Officers, Employees or Agents make no representation or warranty as to the accuracy, truth, adequacy, timeliness or completeness, fitness for purpose, title, non infringement of third party rights or continued availability of the Information.

### LIMITATION OF LIABILITY

IN NO EVENT SHALL CITIBANK NA, CITIGROUP INC OR ITS AFFILIATES, OFFICERS, EMPLOYEES OR AGENTS, BE LIABLE FOR ANY LOSS OR DAMAGE OF ANY KIND WHATSOEVER (INCLUDING, WITHOUT LIMITATION, ANY SPECIAL, CONSEQUENTIAL, INCIDENTAL OR INDIRECT DAMAGES, OR DAMAGES FOR LOSS OF PROFITS, BUSINESS INTERRUPTION, AND ANY AND ALL FORMS OF LOSS OR DAMAGE, REGARDLESS OF THE FORM OF ACTION OR THE BASIS OF THE CLAIM, WHETHER OR NOT FORESEEABLE) ARISING OUT OF THE USE OF THE INFORMATION (PROVIDED IN ANY MEDIUM), EVEN IF ANY OF CITIBANK NA, CITIGROUP INC OR ITS AFFILIATES, OFFICERS, EMPLOYEES OR AGENTS, HAS BEEN ADVISED OF THE POSSIBILITY OF SUCH LOSS OR DAMAGE.

### **COUNTRY SPECIFIC**

#### HONG KONG

© 2017 CITIBANK

CITIBANK IS A REGISTERED SERVICE MARK OF CITIGROUP INC.

Citibank and Arc Design is a registered service mark of Citibank, N.A. or Citigroup Inc. Citibank (Hong Kong) Limited

